



About The Manual

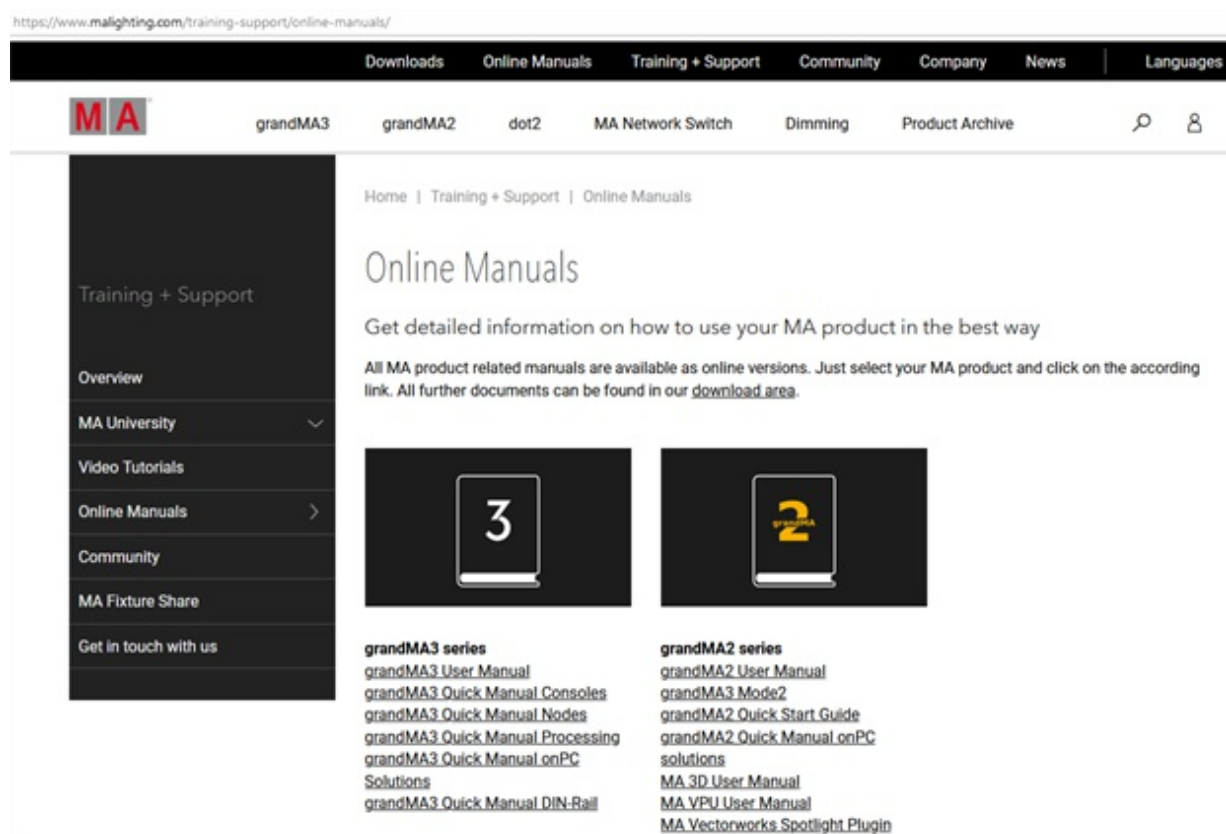
The **grandMA3 Software** is being developed by



MA Lighting Technology GmbH
Dachdeckerstraße 16
97297 Waldbüttelbrunn, Germany

Every topic written in this manual is published on the following website:

<https://www.malighting.com/training-support/online-manuals>



Online manuals



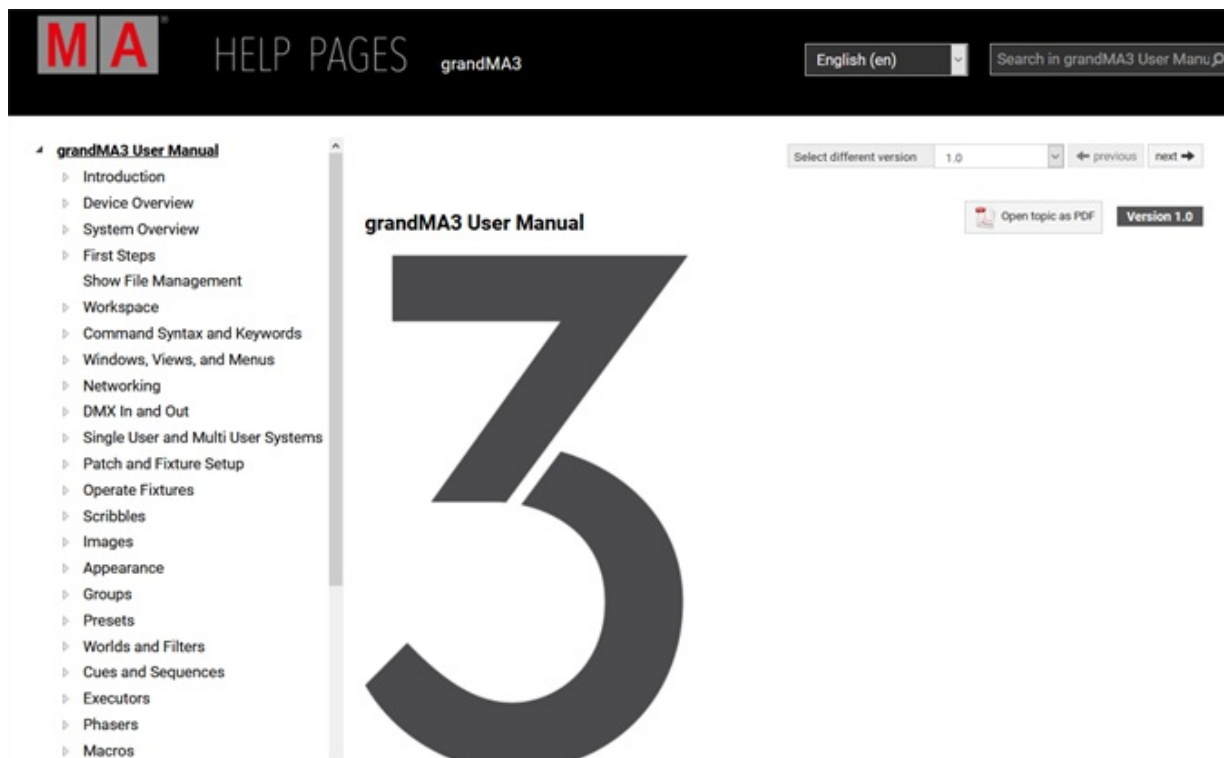
The **online-manuals section** is divided into different **product families**:

grandMA3 series

grandMA2 series

dot2 series

MA Network Switch



grandMA3 User Manual

Every product family (e.g. grandMA3 series) is divided into different **sections**:

grandMA3 User Manual

grandMA3 Quick Manual consoles

grandMA3 Quick Manual nodes

grandMA3 Quick Manual processing

grandMA3 Quick Manual onPC solutions

grandMA3 Quick Manual DIN-Rail

To read the latest version of any topic, click the respective link.



Important:

The complete grandMA3 documentation consists of the grandMA3 User Manual and the respective grandMA3 Quick Manual with technical specifications, safety instructions, and declaration of conformity.

Search Field

The **online-manuals section** also features a search field.

To find the requested topic, enter one search term into the search field and hit Enter or click the search symbol.

The search results are highlighted with the search term you entered.



Hint:

The search function is language-based.

If you cannot find the search term, change the language to English and search again.

Navigation in the Help

Navigate in:

1. Product family - displays a triangle. Tap the triangle to expand the tree structure.
2. Tree structure - located on the left of the view.
3. Search field - located in the upper right corner of the view.

PDF Files

Every help section is also available as a **complete pdf file** and can be downloaded from the following website:


<https://www.malighting.com/downloads>

The latest version of the help product is always updated with the newest software release.

To download the requested pdf file, click the respective product family and scroll down to **Offline User Manuals + QuickMAnual**.

Display of Content



Display	Definition
At	Keys are displayed in a white font on a dark gray background.
Dimmer	Buttons on the screen are displayed in a white font on a light gray background.
1. Open... 2. Select...	Step-by-step instructions are displayed on a numeric list.
• Tap	One-step instructions are displayed with the help of bullet points.
Settings - User Configuration - User Profiles	Navigation to specific menus in the console is displayed in bold.
<u>Assign [Object] (At) [Object]</u>	The description of the syntax is underlined and displayed in bold.
 User name[Fixture]>Enter commands in the command line	